

# Manpower: Statistics and evolution since 1991

Execution of the 2014 budget (with 2015 plans)

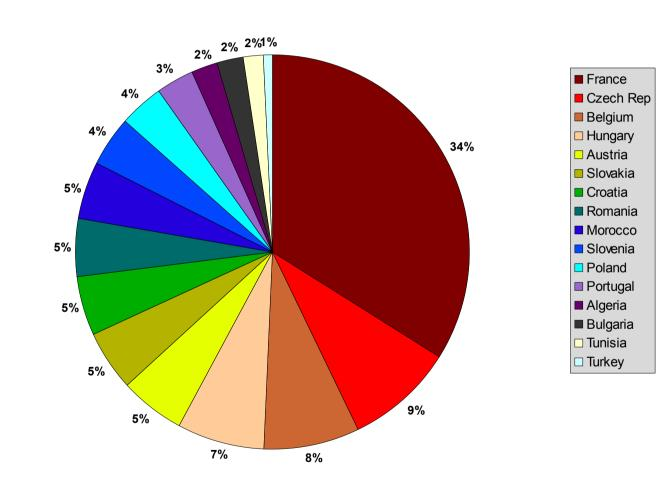
Royalties



# Participation in the ALADIN project since 1991

Breakdown
of the
person.months
by
country

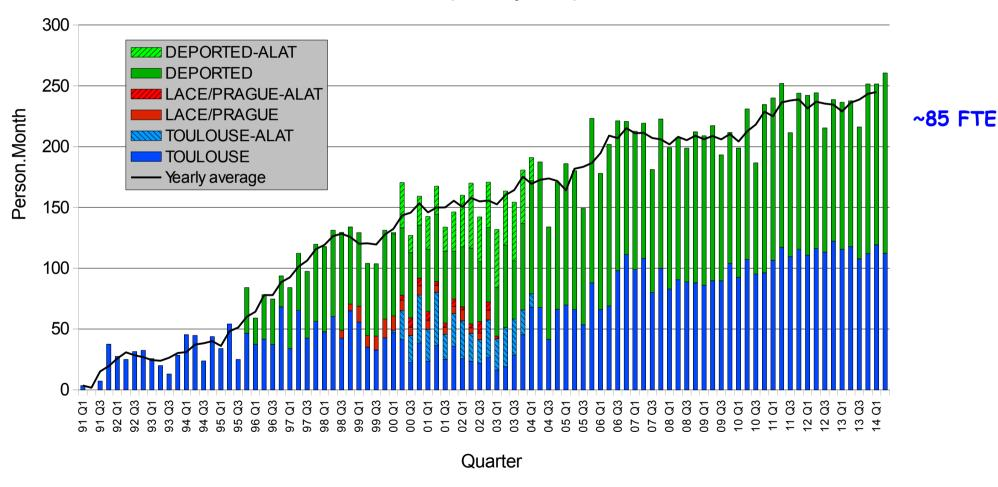
52 (Full Time Equivalent)
persons in average since 1991
(~85 FTE during MoU4)





## Total participation in the ALADIN project

Evolution of the quarterly manpower

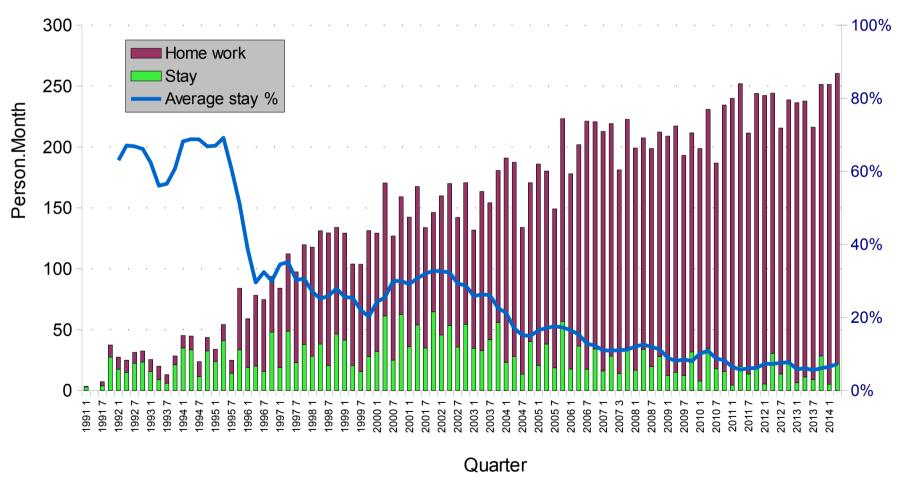






# Total participation in the ALADIN project

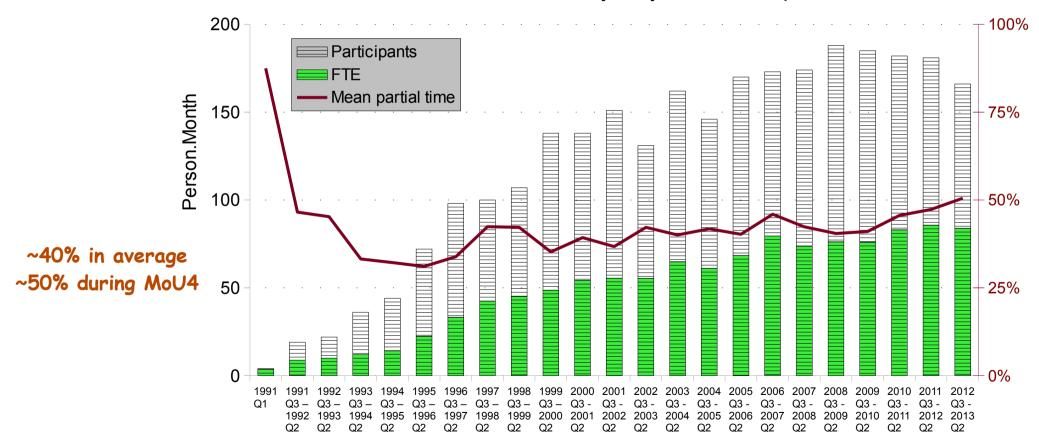
Evolution of the quarterly manpower





# Total participation in the ALADIN project

Evolution of the yearly Full Time Equivalent

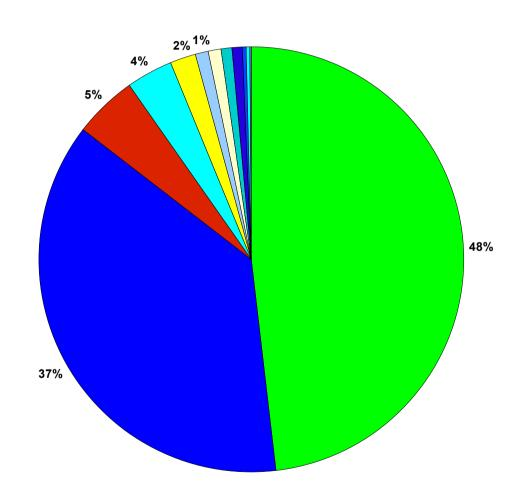




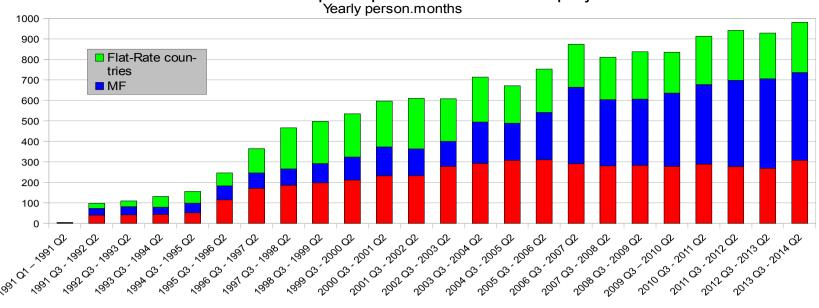
# Participation in the ALADIN project since 1991

Breakdown
of the
person.months
by
money funding





### Breakdown of the participation in the ALADIN project



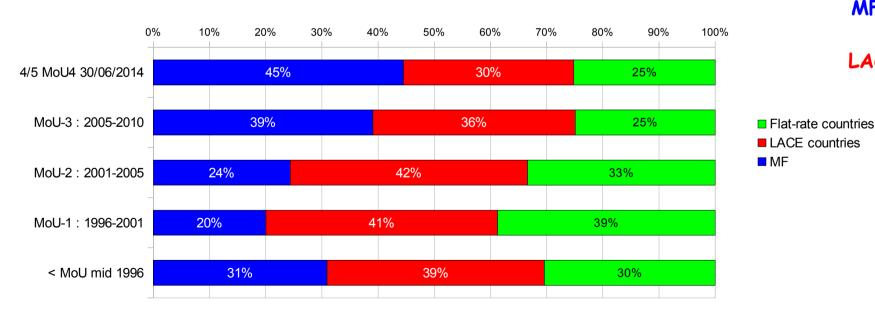


FR: 29%

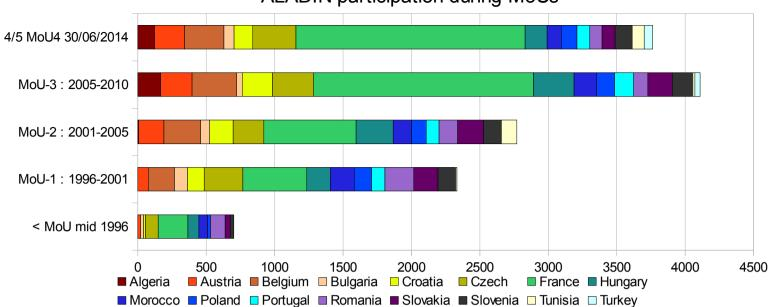
MF: 34%

**LACE**: 37%

#### ALADIN participation during MoUs

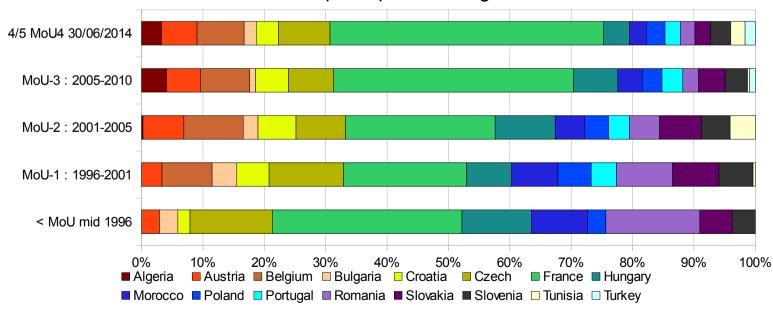


#### ALADIN participation during MoUs



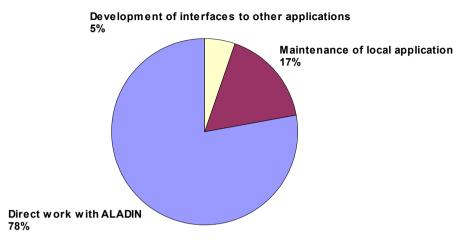


#### ALADIN participation during MoUs



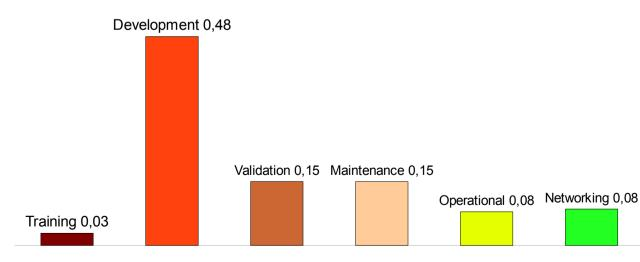
#### Breakdown of the ALADIN effort by activity

since July 2001



# Breakdown of the ALADIN work by type

since July 2001

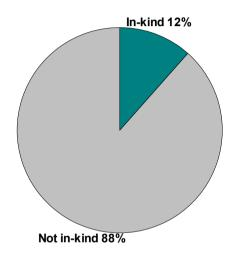


Updated with registered data until 30/06/2014



### Part of "in-kind" in the ALADIN effort (manpower)

since January 2007

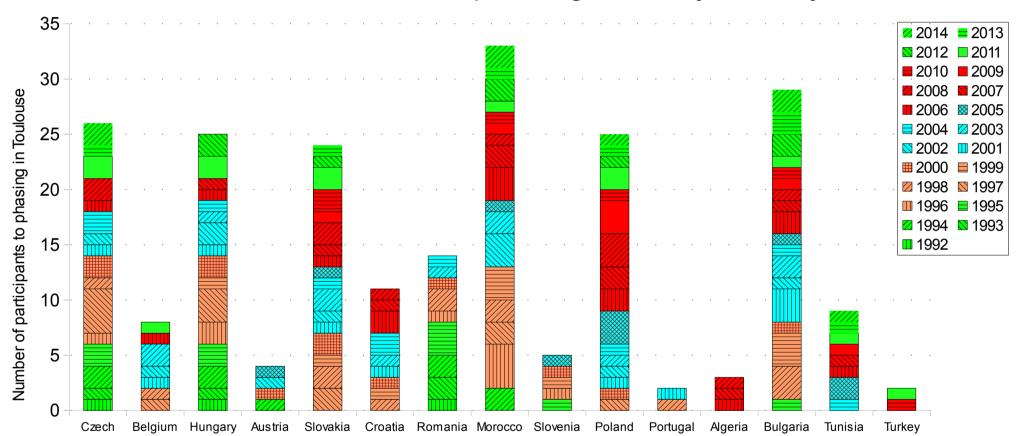


Tution 0,03

19th ALADIN GA, Reading, 2/12/2014



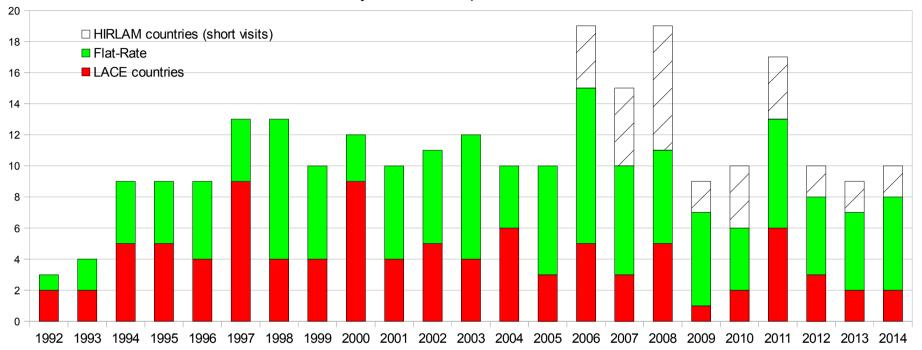
# Breakdown of the phasing effort by country



Partners (by reverse order of their total manpower)



#### Yearly number of phasers in Toulouse

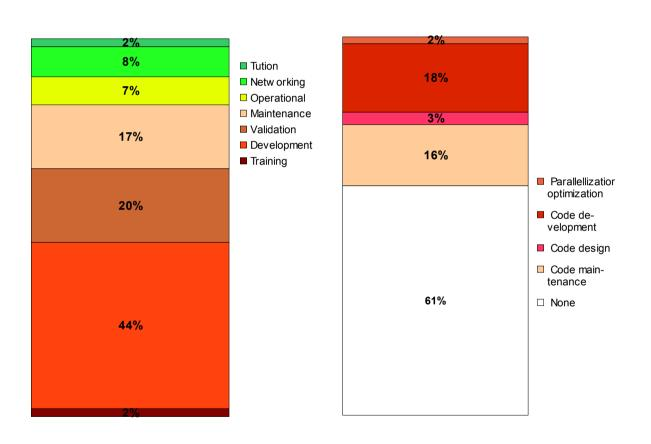


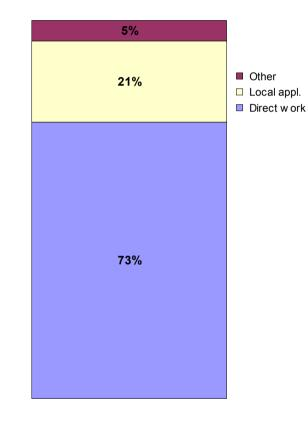
1992-2009 : long phasing visits (6 weeks) 2010- ... : possibility of visits between 3 to 6 weeks

HIRLAM phasing visits: 1 or 2 weeks

### **Breakdown of the ALADIN effort since January 2012**









Manpower: Statistics and evolution since 1991

# **Execution of the 2014 budget (with 2015 plans)**

Royalties

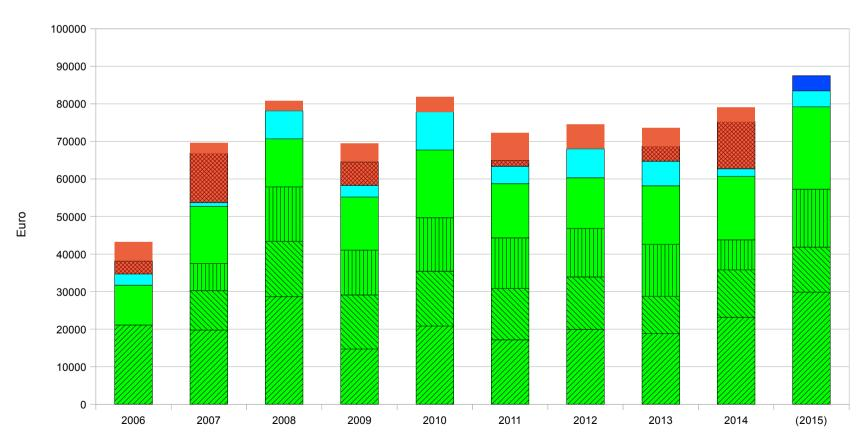
19th ALADIN GA, Reading, 2/12/2014

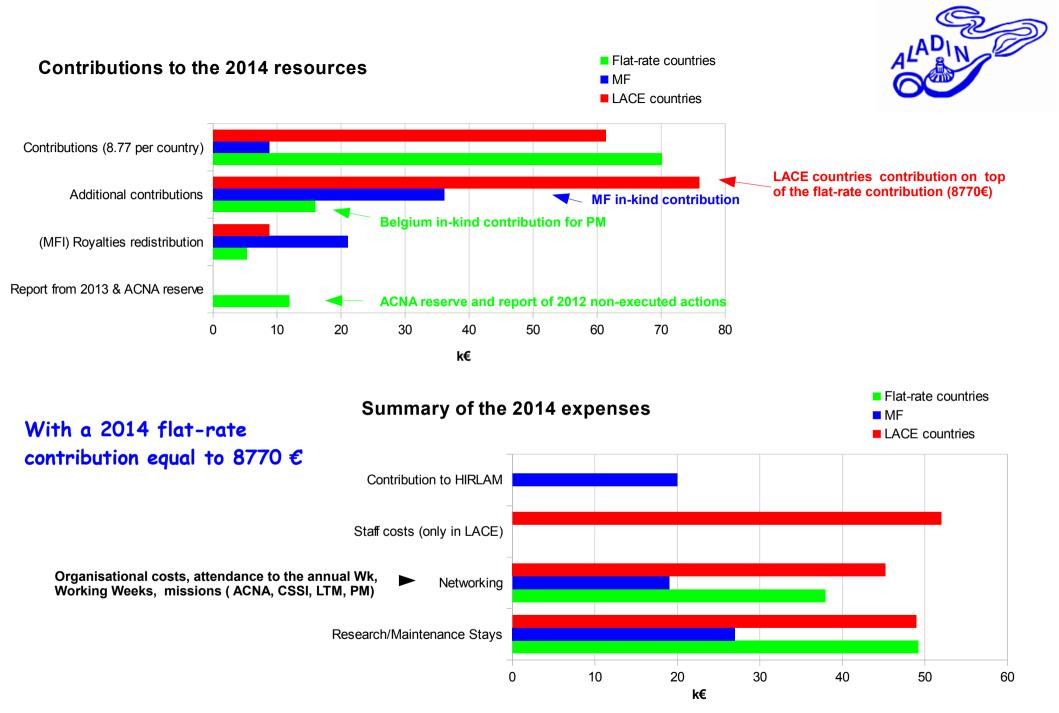
### Flat-rate part of the budget



### Breakdown of the annual flat-rate expenses

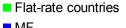




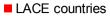


Including actions until 31/12/2014

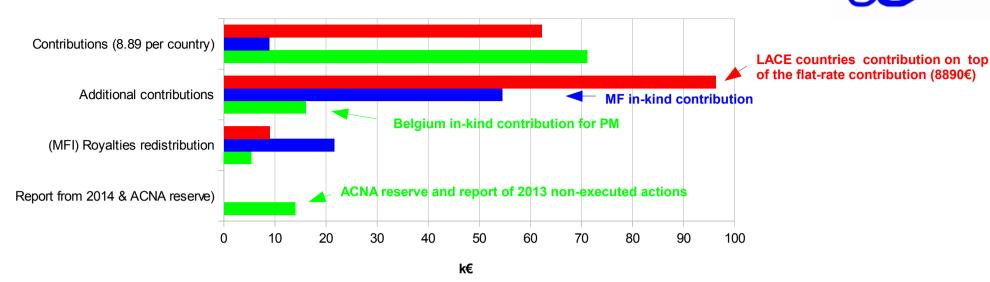




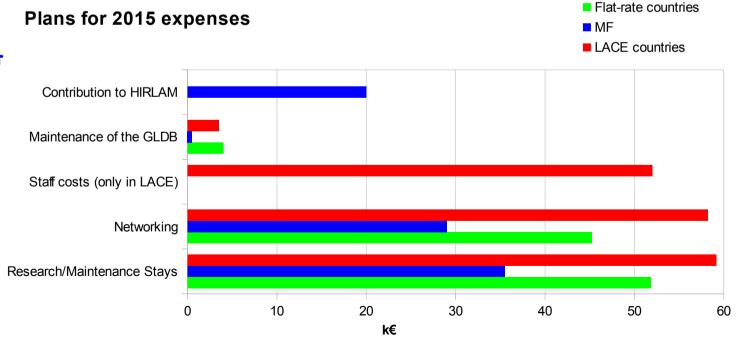








With a 2015 flat-rate contribution proposed at 8890 €





Manpower: Statistics and evolution since 1991

Execution of the 2014 budget (with 2015 plans)

# **Royalties**





The table below summarises the situation for the years 2007 to 2015 about the budgetary aspects of the ALADIN Royalties concerning actions performed by MFI.

Since the Royalties' revenues are not any more part of any of the common budgets from 2008 onwards, the figures are only there for information of the GA delegates. For those flat-rate Members having not yet send a 661€ bill to MFI for 2014, there is now urgency to do so.

Year		2015	2014	2013	2012	2011	2010	2009	2008	2007
Sum to be shared		14 398 €	14 071 €	6 975 €	7352€	15667€	14891	20760€	13460€	39785€
Météo- France	Share	0	0	0	0	0,3	0,28	0,28	0,23	0,23
	Due sum	0€	0€	0€	0€	4686€	4129€	5757€	3152€	9318€
	Method of recovering					Internal	Internal	Internal	Internal	Internal
RC LACE	Share	0,62	0,62	0,62	0,62	0,44	0,46	0,46	0,49	0,49
	Due sum	8 990 €	8 783 €	4 351 €	4592€	6854€	6823€	9512€	6626€	19586€
										Flat-rate
	Method of									communicat
	recovering	Bill to MFI	ion							
Flat-rate Members	Share	0,38	0,38	0,38	0,38	0,26	0,26	0,26	0,27	0,27
	Due sum	5 408 €	5 288 €	2 624 €	2760€	4127€	3939€	5491€	3681€	10881€
	Due sum per Member	676 €	661 €	328€	345€	516€	492€	686€	460€	1450€
	Method of									Flat-rate
	recovering	Bill to MFI	lowering							

Flat-rate countries : 676 €

LACE: 8890 €