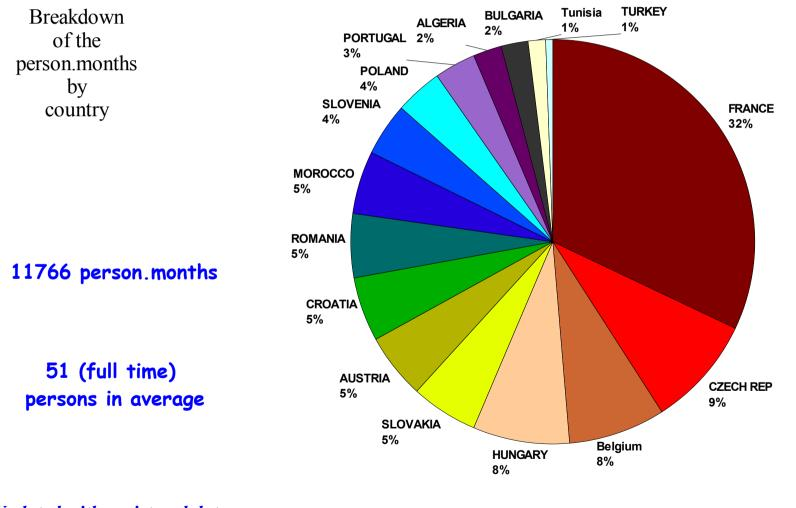


- Manpower : during MoUs
- Manpower : characteristics of the reported work
- Execution of the 2012 flat-rate budget (with 2013 plans)
- **Royalties**



Total participation in the ALADIN project



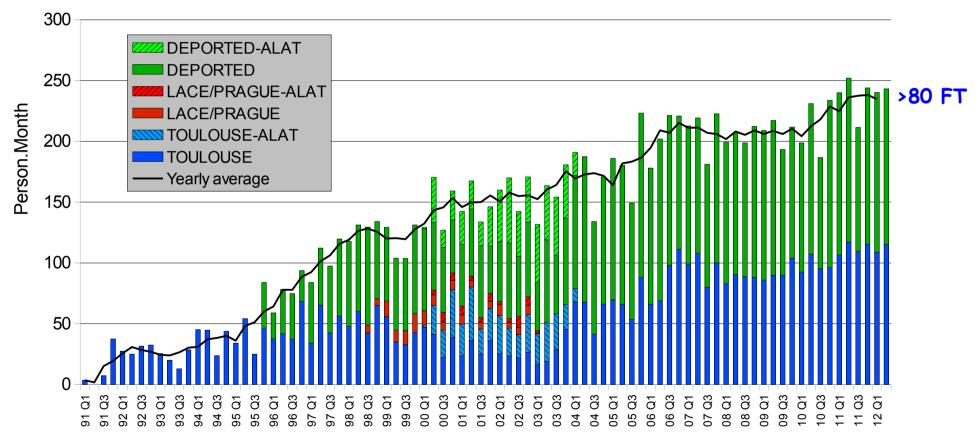
Updated with registered data until 30/06/2012

17th ALADIN GA, Vienna, 13-14/11/2012



Total participation in the ALADIN project

Evolution of the quarterly manpower



Quarter

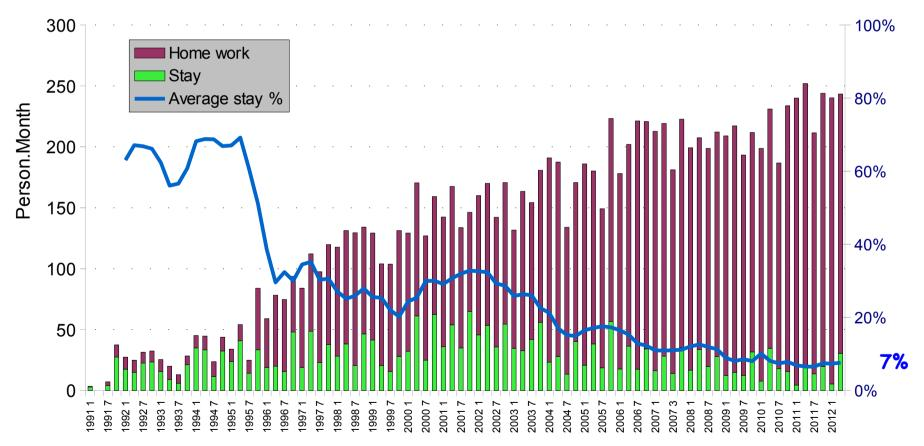
17th ALADIN GA, Vienna, 13-14/11/2012

Average mobility : 20%



Total participation in the ALADIN project

Evolution of the quarterly manpower



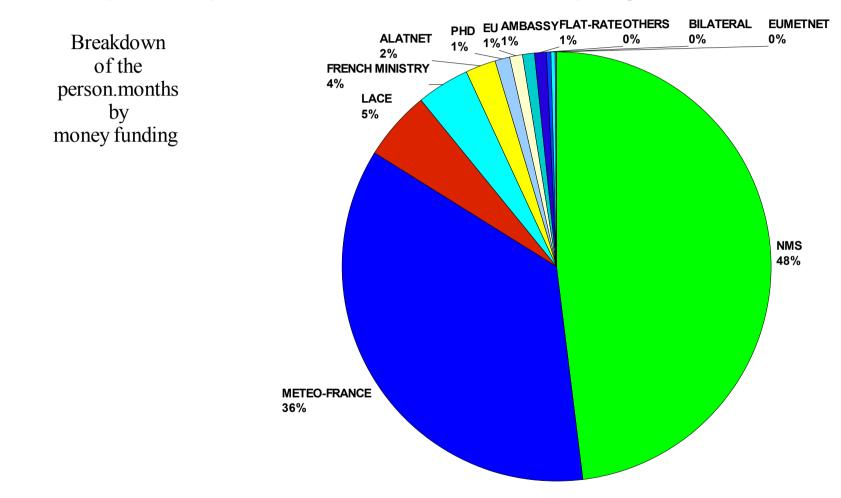
Quarter

Updated with registered data until 30/06/2012

17th ALADIN GA, Vienna, 13-14/11/2012



Total participation in the ALADIN project



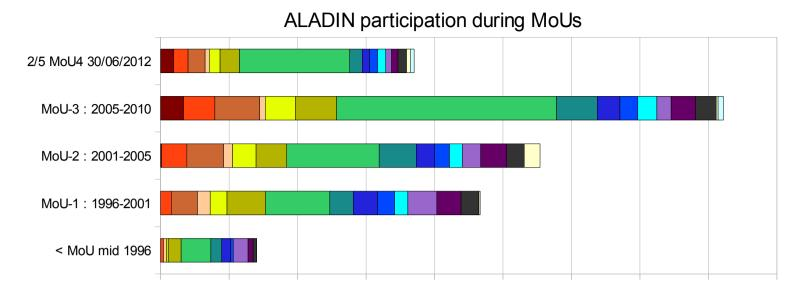


Manpower : during MoUs

Manpower : characteristics of the reported work

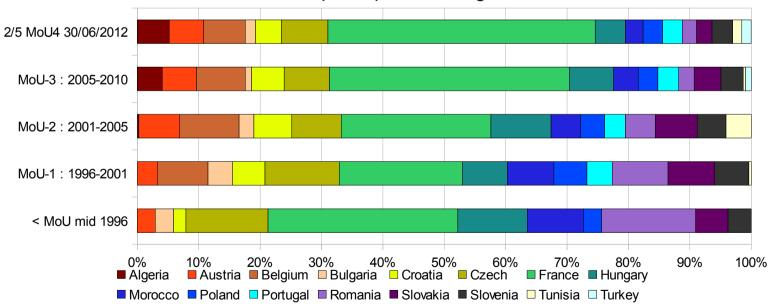
Execution of the 2012 flat-rate budget (with 2013 plans)

Royalties





ALADIN participation during MoUs



Updated with registered data until 30/06/2012

17th ALADIN GA, Vienna, 13-14/11/2012



0% 10% 20% 30% 40% 50% 60% 70% 80% 90% 100% 2/5 MoU4 30/06/2012 MoU-3 : 2005-2010 LACE countries Flat-rate countries MF MoU-2 : 2001-2005 MoU-1: 1996-2001 < MoU mid 1996

ALADIN participation during MoUs

MF : 32% FR : 30% LACE : 38% 🔌 30%

Updated with registered data until 30/06/2012

17th ALADIN GA, Vienna, 13-14/11/2012



Manpower : during MoUs

Manpower : characteristics of the reported work

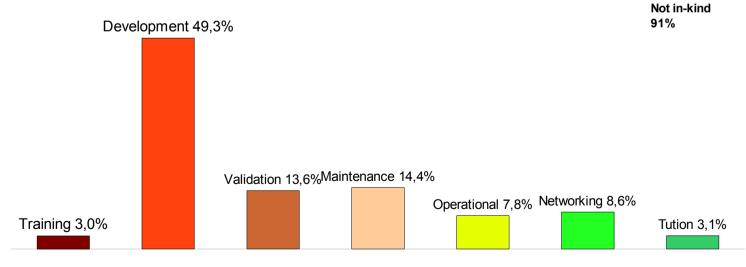
Execution of the 2012 flat-rate budget (with 2013 plans)

Royalties

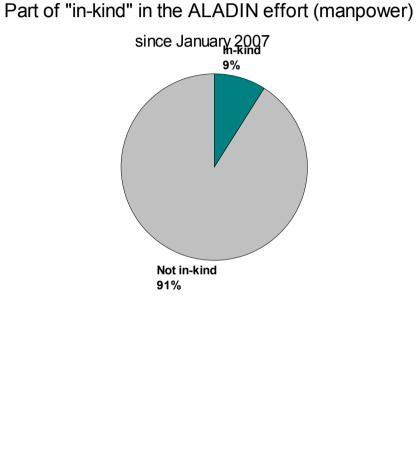
Breakdown of the ALADIN effort by activity

Development of interfaces to other applications 5% Maintenance of local application 16% Direct work with ALADIN 79%

Breakdown of the ALADIN work by type since July 2001



ALADIN

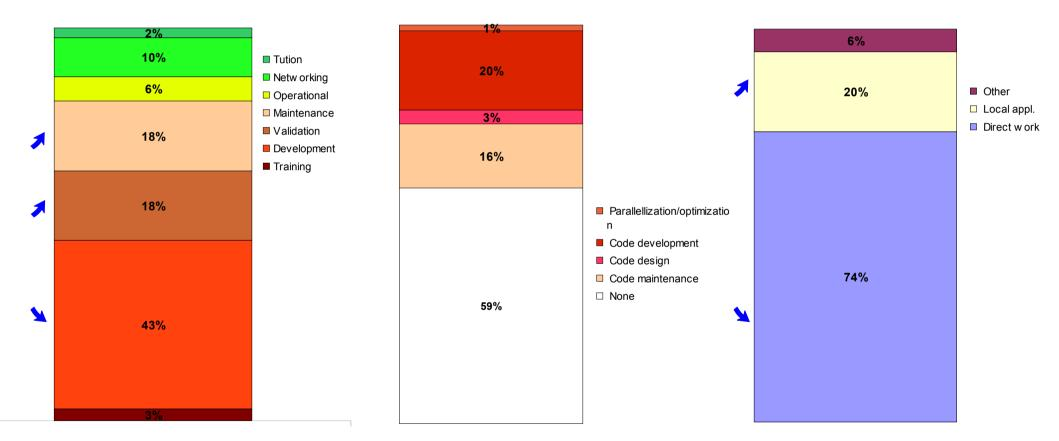


Updated with registered data until 30/06/2012

17th ALADIN GA, Vienna, 13-14/11/2012

Breakdown of the ALADIN effort since January 2012





Updated with registered data until 30/06/2012

17th ALADIN GA, Vienna, 13-14/11/2012



Manpower : during MoUs

Manpower : characteristics of the reported work

Execution of the 2012 flat-rate budget (with 2013 plans)

Royalties

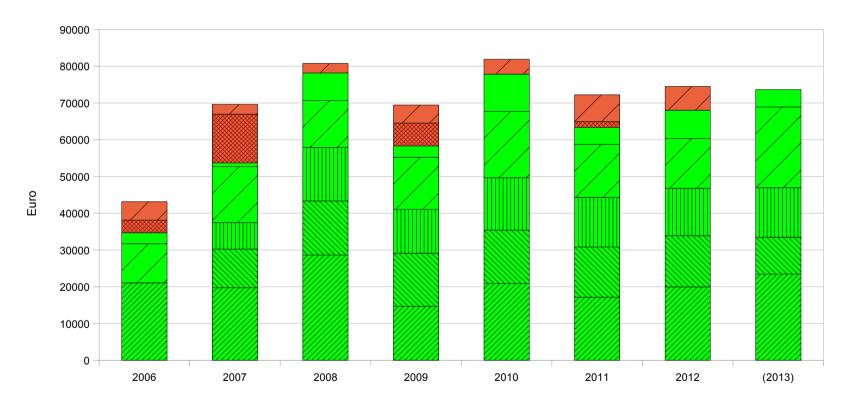
Updated with registered data until 30/06/2012

17th ALADIN GA, Vienna, 13-14/11/2012



Breakdown of the annual flat-rate expenses

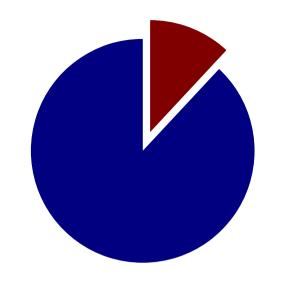




Including actions until 31/12/2012

17th ALADIN GA, Vienna, 13-14/11/2012

Breakdown of the 2012 resources



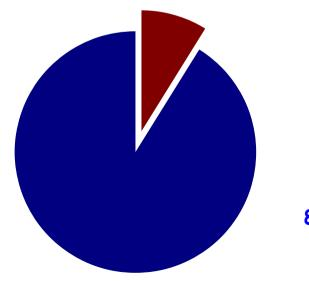
Stays FR
Stays FR-MF
Stays FR-MF
Stays FR-LACE
Missions – FR
Non-executed Missions
Organisation
Non-executed

Breakdown of the 2012 expenses

2012 Contributions

2011 non-executed

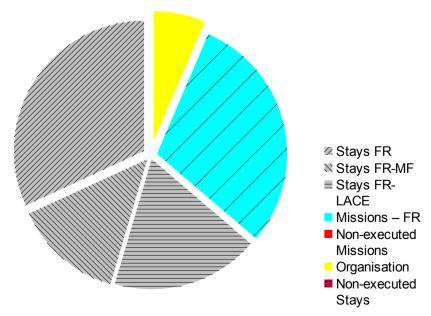
Breakdown of the 2013 resources



8400 € ?

Breakdown of the 2013 expenses

Stays



2013 Contributions2012 non-executed



Manpower : during MoUs

Manpower : characteristics of the reported work

Execution of the 2012 flat-rate budget (with 2013 plans)

Royalties

Royalties linked issues



The table below summarises the situation for the years 2007 to 2013 about the budgetary aspects of the ALADIN Royalties concerning actions performed by MFI.

Veen		2012	2012	2011	2010	2000	2000	2007
Year		2013	2012	2011	2010	2009	2008	2007
Sum to be shared		6 975€	7352€	15667€	14891	20760€	13460€	39785€
Météo- France	Share	0	0	0,3	0,28	0,28	0,23	0,23
	Due sum	0€	0€	4686€	4129€	5757€	3152€	9318€
	Method of							
	recovering			Internal	Internal	Internal	Internal	Internal
RC LACE	Share	0,62	0,62	0,44	0,46	0,46	0,49	0,49
	Due sum	4 351€	4592€	6854€	6823€	9512€	6626€	19586€
								Flat-rate
	Method of							communicati
	recovering	Bill to MFI	on					
	Share	0,38	0,38	0,26	0,26	0,26	0,27	0,27
Flat-rate Members	Due sum	2 624 €	2760€	4127€	3939€	5491€	3681€	10881€
	Due sum per							
	Member	328€	345€	516€	492€	686€	460€	1450€
	Method of							Flat-rate
	recovering	Bill to MFI	lowering					

Flat-rate countries : 328 € LACE : 4351 €